

Coeli SICAV I - Global Select Fund

Fact sheet as at March 2024

This presentation is intended for marketing purposes for this Sub-Fund, a sub-fund of Coeli SICAV I. The information is not intended as a personal recommendation to make an investment. The information provided herein does neither constitute any professional financial-, legal- or tax advice.

| Base Currency | SEK |
|------------------|---------------------------------|
| Total Net Assets | 16337 MSEK |
| Inception Date | 2014-11-28 |
| Benchmark | MSCI AC World NTR ¹⁾ |

Summary of Investment Objective

An equity fund that is global in scope. The strategy is designed to provide long-term capital growth by investing in companies all around the world. The fund focuses on global champions - high-value companies showing favorable future prospects, such as ability to increase earnings over time.

Fund Management

Performance

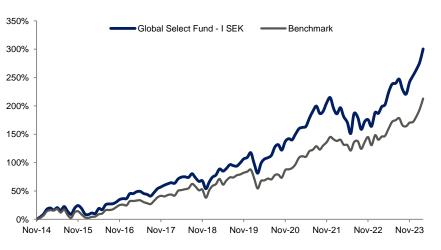
Performance in Share Class Currency (SEK)

Andreas Brock Henrik Milton

| Fund Measures | |
|--------------------------------|--------|
| Annualized Return (Since Inc.) | 15,44% |
| Tracking Error (36 Mths) | 8,49% |
| Information Ratio (36 Mths) | 0,00 |
| Sharpe ratio (36 Mths) | 0,76 |
| Standard Deviation (36 Mths) | 16,85% |
| | |

| Top Holdings (%) | |
|--------------------------------|--|
| MARTIN MARIETTA MATERIALS INC. | |

| MARTIN MARIETTA MATERIALS INC. | 4,52% |
|--------------------------------|-------|
| MASTERCARD INC. SHS-A- | 4,51% |
| WATSCO INC | 4,28% |
| S&P GLOBAL SHS | 4,22% |
| MICROSOFT CORP | 4,19% |



Performance in Share Class Currency (%)

| | 1 Mth | 3 Mths | 6 Mths | 1 Yr | 3 Yrs | 5 Yrs | Since Incep |
|---------------------------------|-------|--------|--------|--------|--------|---------|-------------|
| Global Select Fund - I SEK | 6,09% | 13,35% | 21,62% | 34,00% | 54,13% | 124,98% | 300,51% |
| Global Select Fund - I-D SEK 2) | 6,09% | 13,34% | 22,08% | 34,32% | 42,36% | 91,36% | 140,31% |
| Global Select Fund - R EUR | 2,96% | 9,10% | 21,51% | 30,41% | 34,27% | 95,62% | 191,30% |
| Benchmark (SEK) | 6,17% | 15,16% | 17,68% | 27,21% | 50,00% | 93,16% | 212,95% |

Discrete Annual Performance in Share Class Currency (%)

| | YTD | 2023 | 2022 | 2021 | 2020 | 2019 | 2018 |
|---------------------------------|--------|--------|---------|--------|--------|--------|--------|
| Global Select Fund - I SEK | 13,35% | 33,80% | -16,08% | 29,92% | 15,75% | 35,89% | -3,97% |
| Global Select Fund - I-D SEK 2) | 13,34% | 34,13% | -19,46% | 24,73% | 11,05% | 30,45% | -7,79% |
| Global Select Fund - R EUR | 9,10% | 33,15% | -22,86% | 25,57% | 19,36% | 32,12% | -8,40% |
| Benchmark (SEK) | 15,16% | 17,78% | -5,92% | 30,35% | 2,18% | 33,32% | -1,67% |

¹⁾ MSCI All Country World NTR \$ in SEK

| How to Contact BMC Brock Milton Capital AB | | |
|---|---------------------|---------------------------|
| Nybrogatan 34 | Anna Lindhs plats 4 | E-mail: info@bmcapital.se |
| 114 39 Stockholm | 211 19 Malmö | www.bmcapital.se |



Coeli SICAV I - Global Select Fund

Fact sheet as at March 2024

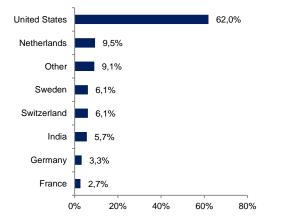
Share Class Information

| | Fees | | | Fund Identifiers | | | |
|--|------------|--------|----------|------------------|-------------------|--------------|--------------|
| | Incep- | _ | | Ongoing | Performance | | |
| Share Class | date | NAV | Mgm. Fee | Charges | Fee | Bloomberg ID | ISIN |
| Global Select Fund - I SEK | 2014-12-09 | 400,53 | 0,70% | 0,81% | Yes ³⁾ | CSGLOIS:LX | LU1133292547 |
| Global Select Fund - I-D SEK ²⁾ | 2016-11-02 | 231,39 | 0,70% | 0,81% | Yes ³⁾ | N/A | LU1133292893 |
| Global Select Fund - R EUR | 2015-01-12 | 291,46 | 1,40% | 1,55% | Yes ³⁾ | COSGSRE:LX | LU1133292976 |
| 2) Pove dividend | | | | | | | |

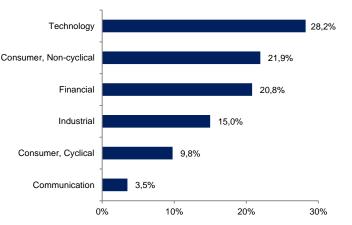
²⁾ Pays dividend

³⁾For further information, please see the Key Investor Information Document.

Country allocations



Sector allocations



Risk Disclaimer

This is a marketing communication.

Before making any final investment decisions, please refer to the prospectus of Coeli SICAV I, its Annual Report, and the KIID of the relevant Sub-Fund. Relevant information documents are available in English at coeli.com. A summary of investor rights will be available at https://coeli.com/regulatory-information-coeli-assetmanagement-ab/.

Past performance is not a guarantee of future returns. The price of the investment may go up or down and an investor may not get back the amount originally invested.



Disclaimer

This presentation is not intended to be distributed in the USA or other countries where the content or the distribution may be prohibited. The fund described herein may not be offered or sold to US citizens or residents of the USA or to a corporate, partnership or other entity created or organized in or under the law of the USA.

Although the information has been based on sources deemed be reliable, Coeli cannot guarantee its accuracy and assumes no liability whatsoever for incorrect or missing information nor for any loss, damage or claim arising from the use of the information in this presentation.

Additional Information

Additional information about the Sub-Fund can be obtained from the Coeli SICAV I prospectus and the Sub-Fund's KIID. These documents are available free of charge in English at the Investment Manager's website, www.coeli.se.

How to Contact BMC

Brock Milton Capital AB

Nybrogatan 34

114 39 Stockholm

Anna Lindhs plats 4 211 19 Malmö E-mail: info@bmcapital.se

www.bmcapital.se